

You got this!

# How to Study, Part 1

Yes, you can study for the English II EOC!

#### **Study Type 1: Vocabulary & Conventions**

- Memorize roots and affixes: Build vocabulary by understanding word origins.
- Grammar & Punctuation: Brush up on sentence structure, usage, and common conventions.







# How to Study, Part 2

### Study Type 2: Literary Analysis & Reading Skills

- •Literary Devices & Text Structure: Review similes, metaphors, symbolism, and how texts are organized (compare/contrast, cause/effect, etc.).
- •Theme, Tone, & Character Analysis: Practice identifying a work's central ideas, mood, and character development.






### How to Study, Part 3

### **Study Type 3: Writing & Test Strategies**

- •Essay Writing & Textual Evidence: Work on crafting clear, organized essays that support ideas with evidence from the text.
- •Active Reading & Practice Tests: Use annotation to engage with texts and take practice exams to familiarize yourself with the question types.







#### **General Test-Taking Strategies**

Pace Yourself: Divide your time so you can carefully read passages and have time to review your answers.

Active Reading: Annotating helps you focus on important details and makes it easier to find evidence later.

**Answer Strategically:** Tackle the questions you feel confident about first. Flag tougher questions to revisit later.

**Review Carefully:** If time allows, double-check your answers. Make sure you didn't misread a question or skip a detail in your analysis.